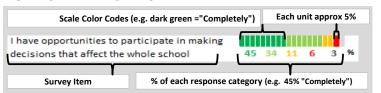
# **INSTITUTO - HEALTH**

# MY VOICE, MY SCHOOL Parent/Guardian Survey 2015 Report

### **HOW TO READ THIS REPORT**



#### **MEASURE SCORES**

- Scores are calculated by aggregating the response items in that measure, giving more weight to those reponse items that are harder to agree with.
- Because schools are compared to other schools in the district, performance may be labeled "weak" despite having a majority of positive responses to individual items.

# SCORE SCALE 80-100 VERY STRONG 60-79 STRONG 40-59 NEUTRAL 20-39 WEAK

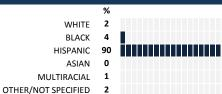
0-19 VERY WEAK

# **RESPONSE RATE**

# My School's Response Rate 64%

- Results not reported for schools with a response rate less than 30%.
- Response rate estimated by dividing the school's April 2015 enrollment by total number of children parents report having at the school.

# SURVEYED PARENT RACE



### SCHOOL RECOMMENDATION

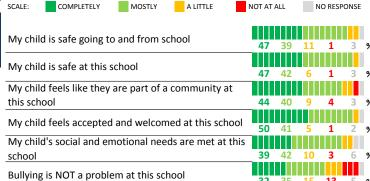
How likely are parents to recommend this school, on a scale of 1 to 10?

My School's Average Score

8.3

# **SCHOOL SAFETY**

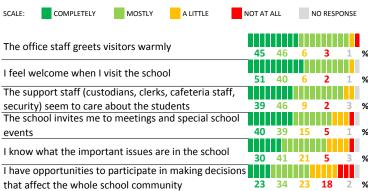
How much do you agree with the following statements about your child's school?



# SCHOOL COMMUNITY

My School's Score	36	WEAK
-------------------	----	------

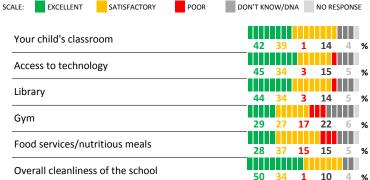
How much do you agree with the following statements about your child's  $\$ school?



# **QUALITY OF FACILITIES**

My School's Score	48	NEUTRAL
-------------------	----	---------

How would you rate the quality of the following facilities at your school?



# **PARENT-TEACHER PARTNERSHIP**

My School's Score	37	WEAK				
1						

The teacher(s) respects me  The teacher(s) does his or her best to help my child learn  The teacher(s) always has my child's best interest in mind  I am comfortable sharing my concerns with this teacher(s)  My child can learn a lot from this teacher(s)  My child will be more successful as an adult because of this teacher(s)  A LITTLE  NOT AT ALL  NO RESPONSE  NO 1 %  1 42 5 0 1 %  49 44 5 0 1 %  49 44 5 0 1 %  49 44 5 0 1 %  48 40 7 3 1 %  My child can learn a lot from this teacher(s)  48 40 7 3 1 %
The teacher(s) respects me  The teacher(s) does his or her best to help my child learn  The teacher(s) always has my child's best interest in mind  I am comfortable sharing my concerns with this teacher(s)  My child can learn a lot from this teacher(s)  My child will be more successful as an adult because of this teacher(s)  48 41 7 2 2 %
The teacher(s) does his or her best to help my child learn  The teacher(s) always has my child's best interest in mind  I am comfortable sharing my concerns with this teacher(s)  My child can learn a lot from this teacher(s)  My child will be more successful as an adult because of this teacher(s)  48 41 7 2 2 %
The teacher(s) does his or her best to help my child learn  The teacher(s) always has my child's best interest in mind  I am comfortable sharing my concerns with this teacher(s)  My child can learn a lot from this teacher(s)  My child will be more successful as an adult because of this teacher(s)  48 41 7 2 2 %
The teacher(s) does his or her best to help my child learn  The teacher(s) always has my child's best interest in mind  I am comfortable sharing my concerns with this teacher(s)  My child can learn a lot from this teacher(s)  My child will be more successful as an adult because of this teacher(s)  48 41 7 2 2 %
The teacher(s) does his or her best to help my child learn 51 42 5 0 1 %  The teacher(s) always has my child's best interest in mind 49 44 5 0 1 %  I am comfortable sharing my concerns with this teacher(s) 48 40 7 3 1 %  My child can learn a lot from this teacher(s) 49 43 6 1 1 %  My child will be more successful as an adult because of this teacher(s) 48 41 7 2 2 %
learn The teacher(s) always has my child's best interest in mind I am comfortable sharing my concerns with this teacher(s)  My child can learn a lot from this teacher(s)  My child will be more successful as an adult because of this teacher(s)  42 5 0 1 %  49 44 5 0 1 %  48 40 7 3 1 %  49 43 6 1 1 %  50 5 5 6 6 6 1 1 %
The teacher(s) always has my child's best interest in mind 49 44 5 0 1 % I am comfortable sharing my concerns with this teacher(s) 48 40 7 3 1 % My child can learn a lot from this teacher(s) 49 43 6 1 1 % My child will be more successful as an adult because of this teacher(s) 48 41 7 2 2 %
mind
I am comfortable sharing my concerns with this teacher(s)  My child can learn a lot from this teacher(s)  My child will be more successful as an adult because of this teacher(s)  48 40 7 3 1 %  49 43 6 1 1 %  50 50 50 50 50 50 50 50 50 50 50 50 50 5
teacher(s)  My child can learn a lot from this teacher(s)  My child will be more successful as an adult because of this teacher(s)  48 40 7 3 1 %  49 43 6 1 1 %  50 50 50 50 50 50 50 50 50 50 50 50 50 5
My child can learn a lot from this teacher(s)  49 43 6 1 1 %  My child will be more successful as an adult because of this teacher(s)  48 41 7 2 2 %
My child will be more successful as an adult because of this teacher(s)  49 43 6 1 1 1 %  48 41 7 2 2 %
My child will be more successful as an adult because of this teacher(s)  49 43 6 1 1 1 %  48 41 7 2 2 %
of this teacher(s) 48 41 7 2 2 %
The teacher(s) let me know what they are working
on in class 34 37 16 12 2 % (
The teacher(s) contacts me personally to discuss my
child (strengths, weaknesses) 34 29 16 19 2 %
The teacher(s) provides suggestions for how to
support my child in school 36 33 16 14 2 %

# **ADDITIONAL ITEMS**

How much do you agree with the following statements?

	SCALE:	COMPLETELY	MOSTLY	A LITTLE		NOT A	ΓALL	1	NO RES	PONS	E
,											
I'm happy with my child's summer learning											
,	opportun	iities.				47	35	11	5	3	%
I feel like grading practices in this school are fair											
,	Treer like grading practices in this school are fail			44	43	8	2	3	%		
The children at this school respect the school staff											
,	The children at this school respect the school star				Stair	42	43	9	3	2	%
	School ID -	400104	Netwo	rk - Chart	ter						

